

SPARTAN FLOOD WL24



LED Hazardous Area Floodlight Standard and Emergency Variants

The SPARTAN Flood range is designed specifically for hazardous environments which require high performance, high reliability, White-Light illumination. Available in both standard and emergency versions and using Raytec's field-proven, long-life LED technology, SPARTAN floodlights are ATEX and IEC Ex approved for all Zone 1 and Zone 2 applications and rated for T4, T5 and T6 environments.

SPARTAN Flood has been designed with maintenance in mind. A unique modular design allows key components to be easily accessed and serviced if required, making inspection and maintenance quicker and easier. It also allows for the most flexible installation. The PSU chassis can be removed and located remotely at ground level for areas with difficult access, while standard units can also be upgraded to an emergency fitting at any time with an additional battery back-up module.

SPARTAN Flood is available in a range of different beam patterns, both circular and elliptical, with revolutionary interchangeable VARIO lens inserts which can be easily altered on-site delivering the ultimate flexibility to specifiers, distributors and end users.

SPARTAN uses CoolExtrude™ thermal management technology, ensuring a much cooler LED operating temperature and up to 60% better heat dissipation compared to traditional lighting solutions, allowing the product to operate for > 10 years while still delivering a high lumen output of up to 5,000 lumens.

Key Features

- ATEX and IEC Ex approved Zone 1 & 2 UL/CSA approved, including C1D2
- Ultra long life LED
- High lumen output LED
- Easy installation, maintenance and inspection
- Emergency variants

- Wide operating temperature range of -50° to +55°C
- VARIO lens technology easy modification of beam patterns
- Integral photocell (optional)
- 5 year warranty

Why Raytec

- UK Designed & Manufactured
- Manufacturing precision engineered LED products
- · Worldwide distributor support

- · Lighting design and full technical support
- ISO9001 and ISO140001 accredited
- Award Winning Technology



Extended Features

Ultra-Powerful

High lumen output - up to 5,000 lumens Latest high power LED technology

Ultra-Flexible

Beam patterns from 10° to 120° both circular and elliptical.

Operating temperature range of -50°C to + 55°C with a T4/T5/T6 rating for even the most challenging conditions. (-20°C emergency variants)

Models incorporating VARIO Technology allow for easy modification of beam pattern.

Ultra-Reliable

Industry leading 5 year warranty

Designed and manufactured in the UK to the highest standards including both ISO9001 & ISO14001. Advanced electronics and LED's protected by vibration resistant and water proof potting compound

Ultra-Modular

Both the LED and PSU modules are easily accessible for maintenance and inspection Available as a standard or emergency fitting – upgradeable on site. Removable PSU housing allows power supply to be fitted remotely

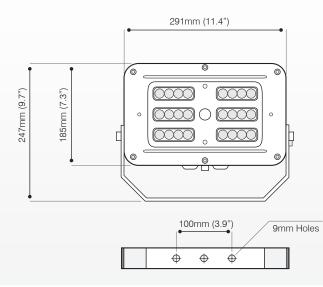
Ultra-Efficient

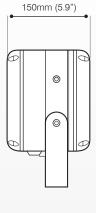
CoolExtrude™ thermal management delivers class leading energy efficiency
Significant running and maintenance savings compared to traditional lighting technologies
SMART access wiring system for safe and efficient installation, set-up and ongoing inspection

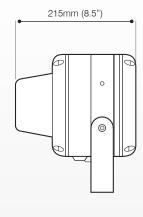
Ultra-Support

Photometric files available (.ies & .ldt)
Full Lighting Design Service
Site specific Energy and Cost Saving Report available

Product Dimensions







Standard

Emergency



Technical Specifications

Certification

ATEX Rating: ATEX and IEC Ex rated for Gas and Dust

Hazardous Area rating: Zone 1 & 2 - Gas and Dust

Certificates: CML13ATEX3007 & IEC Ex CML 14.0001

UL/CSA, including C1D2

Gas: II 2 GD Ex emb IIC T5 or T4 Gb

Ta -50°C to +55°C (-20°C emergency variants)

II 2 GD Ex emb IIC T6 Gb

Ta -50°C to +48°C (-20°C emergency variants)

Dust: Ex tb IIIC T82°C Db

IP66 & IP67 -

Ta -50°C to +55°C (-20°C emergency variants)

Electrical

Input: 110-254V 50/60Hz AC only

Low voltage option also available for standard

variants only - 18-30V AC/DC

Power: Standard - 68W

Emergency - 71W

Termination: Incoming terminal block suitable for looping 4

core 4mm² cable

Power Factor >0.95

Cable entries 2xM20 as standard (other entries available upon

request), dispatched complete with one ATEX/

IEC Ex approved blanking plug

Optical

Beam Patterns-circular: 10°x 10° or 30°x 30° or 50°x 50° or 120°x 120°

(10 x 10 option can be upgraded to VARIO Technology)

Beam Patterns-elliptical: $35^{\circ}x$ $10^{\circ}or$ $60^{\circ}x$ $25^{\circ}or$ $80^{\circ}x$ 30° or $120^{\circ}x$ 50°

(VARIO)

Lumen output on mains: Up to 5,000 lm – circular beam patterns

Up to 4,500 lm - elliptical beam patterns (VARIO)

LED type: Platinum Elite SMT LEDs

Number of LEDs: 24
CRI: 70+
Colour Temperature: 6,000K+

Mechanical/Environmental

Burning position: Universal IP rating: IP66 & IP67

Temperature range: -50°C to +55°C (-20°C emergency variants)

Weight: Standard - 8kg (17.6lbs)

Emergency - 10Kg (22lbs)

Enclosure: Marine grade aluminium epoxy

powder coated, toughened glass, all external fasteners and brackets are marine grade stainless steel

Unit Colour: Silver (RAL 9006)

Red (RAL3024) - Emergency cover

Installation instructions: Raytec ref 910-M-0094 -

please contact Raytec for copy

Dimensions: Standard - 291 x 247 x 150mm

(11.5 x 9.7 x 6")

Emergency - 291 x 247 x 215mm

(11.5 x 9.7 x 8.5")

Mounting: U bracket (see dimension drawings on

Page 2) - complete with locking screw

Emergency

Duration: Up to 2hrs at 50% power

Other options available

Battery: Ni/Cd 12V 4.5Ah

Charge time: 20 hours

Circular beam pattern

Elliptical beam pattern

Part Codes Description (T4 variants as standard)

SPX-FL24-W-1010 Spartan Flood, 24 LED, White-Light, 10°x 10° beam

SPX-FL24-W-3030 Spartan Flood, 24 LED, White-Light, 30°x 30° beam

SPX-FL24-W-5050 Spartan Flood, 24 LED, White-Light, 50°x 50° beam

SPX-FL24-W-120120 Spartan Flood, 24 LED, White-Light, 120°x 120° beam

For emergency versions – add '-EM' to the above codes For low voltage versions add '-LV' to the above codes For options fitted with photocell add '-PC' to the above codes

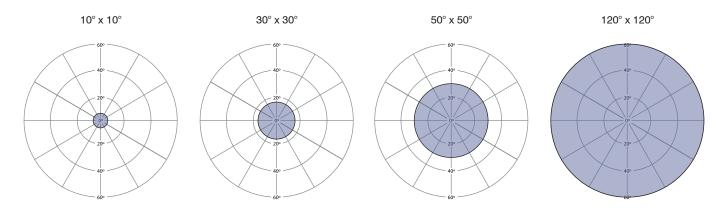
Contact Raytec for T5 and T6 variants

Part CodesDescription (T4 variants as standard)SPX-FL24-W-3510Spartan Flood, 24 LED, White-Light, 35°x 10° beamSPX-FL24-W-6025Spartan Flood, 24 LED, White-Light, 60°x 25° beamSPX-FL24-W-8030Spartan Flood, 24 LED, White-Light, 80°x 30° beamSPX-FL24-W-12050Spartan Flood, 24 LED, White-Light, 120°x 50° beam

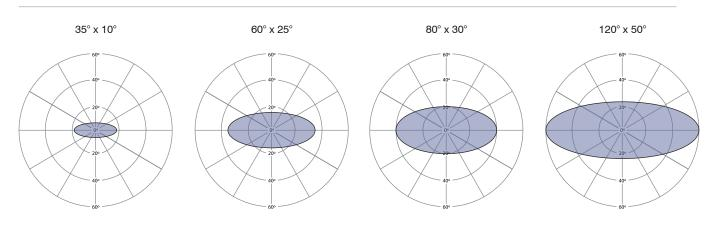
For emergency versions – add '-EM' to the above codes For low voltage versions add '-LV' to the above codes For options fitted with photocell add '-PC' to the above codes Contact Raytec for T5 and T6 variants

Raytec Global (excluding Americas)

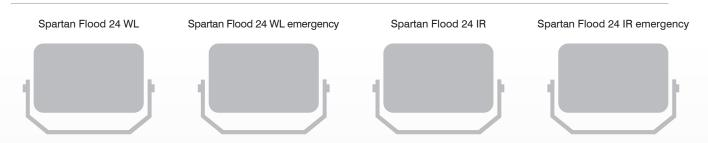
Beam patterns - Circular



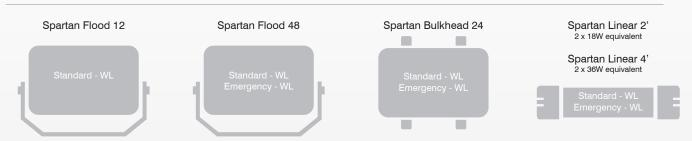
Beam patterns - Elliptical (VARIO)



Products in the Spartan Flood 24 range



Other Products in the Spartan Hazardous Area Family





ushazsales@raytecled.com